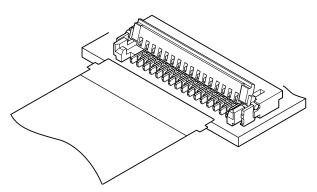


FXY CONNECTOR

0.3 mm pitch/For PC board/For FPC · ZIF Type



In addition to achieving space saving and low profile features, this connector is designed to be compatible with a FPC with protrusions, so that the FPC insertion process is simplified and malfunctions such as incomplete insertion or mis-insertion are prevented.

- ZIF structure for easy insertion operation of FPC
- Self-lock mechanism enables the cover to close by one operation.
- FPC with protrusions improves operability and connection reliability.

Specifications

Current rating: 0.2 A AC/DCVoltage rating: 50 V AC/DC

· Temperature range: -25°C to +85°C

(including temperature rise in applying

electrical current)

· Contact resistance: Initial value/80 m Ω max.

After environmental tests/60 m Ω max.

(variation from initial value)

· Insulation resistance: 50 M Ω min.

· Withstanding voltage: There shall be no breakdown or

flashover while applying 200 VAC

for one minute.

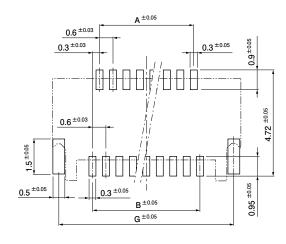
· Applicable FPC: Conductor pitch/ 0.3 mm

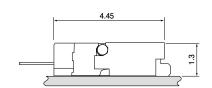
<0.6 mm pitch staggered> Conductor width/ 0.3 mm

Mating part thickness/ 0.2 ± 0.03 mm

- * In using the products, refar to "Handing Precaution for Terminals and Connectors" described on our website (Tehcnical documents of Product informasion page).
- * RoHS2 compliance.
- * Dimensional unit: mm
- * Contact JST for details.

PC board layout and Assembly layout





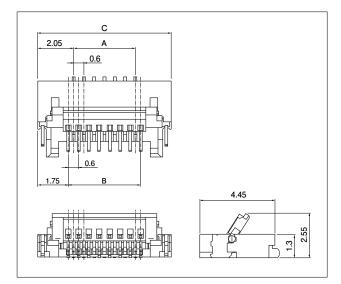
No. of	Dimensions (mm)				
circuits	A B		G		
15	3.6	4.2	7.2		
25	6.6	7.2	10.2		
31	8.4	9.0	12.0		
45	12.6	13.2	16.2		
51	14.4	15.0	18.0		
81	23.4	24.0	27.0		

Note) Tolerance for the PCB pattern pitch shall be \pm 0.05 and shall not accumulate. Please contact JST for details as the dimensions shown in the above figure are reference values.

- 1 -

JST

Connector



No. of	Model No.	Dimensions (mm)			Q'ty/
circuits	Model No.	Α	В	С	reel
15	15FXY-RSM1-GAN-1-TB	3.6	4.2	7.7	2,500
25	25FXY-RSM1-GAN-1-TB	6.6	7.2	10.7	2,500
31	31FXY-RSM1-GAN-1-TB	8.4	9.0	12.5	2,500
45	45FXY-RSM1-GAN-1-TB	12.6	13.2	16.7	2,500
51	51FXY-RSM1-GAN-1-TB	14.4	15.0	18.5	2,500
81	81FXY-RSM2-HF-GAN-A-TB	23.4	24.0	27.5	2,500

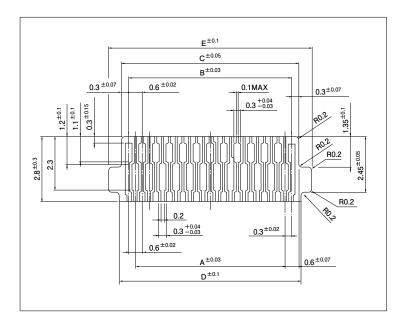
Contact: Copper alloy, nickel-undercoated, gold-plated (nickel-stripe) Cover: PPS, UL94V-0

Housing: LCP, UL94V-0

Solder tab: Copper alloy, copper-undercoated, tin-plated

Note: 1. This product displays (LF)(SN) on a label. 2. 81-circuit of this product displays (LF)(SN)(L) on a label.

Dimensions of FPC lead section



	No. of circuits	Dimensions (mm)					
		Α	В	C	D	E	
	15	3.6	4.2	4.8	5.1	6.0	
	25	6.6	7.2	7.8	8.1	9.0	
	31	8.4	9.0	9.6	9.9	10.8	
	45	12.6	13.2	13.8	14.1	15.0	
	51	14.4	15.0	15.6	15.9	16.8	
	81	23.4	24.0	24.6	24 9	25.8	